



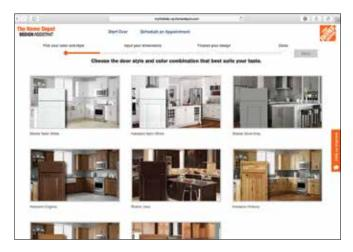


# **CABINETRY** by Hampton Bay

Exclusive to The Home Depot, Hampton Bay brings dream kitchens to life with beauty and function. Available in two collections, Standard Cabinets and the extended Designer Series line, Hampton Bay's trusted quality delivers beauty and convenience at easy-on-the-budget pricing.



## Start your remodel with HAMPTON BAY





### Choose your door style & finish

Our attractive and affordable Standard Cabinet line is a fast, convenient way to remodel and includes an everyday in-store selection of cabinets. With additional options and finishes, Designer Series cabinetry ships in just two weeks.

### Plan your layout

Start designing your home makeover with the Kitchen Estimator, the online kitchen planning tool. The tool provides inspirational images, practical knowledge regarding kitchen and cabinet designs, and is completely free to use. Access through www. HamptonBaykitchens.com.

### Order your kitchen

Cabinets ship in two weeks and are delivered to the Home Depot store. Need it faster? **Standard Cabinets ordered through HomeDepot.com ship in 2 days!** Need it now? Some Standard Cabinets are stocked in the store and can be carried home today!





Working on a weekend project? Hampton Bay Standard Cabinets are an easy choice for replacing your existing cabinets or adding storage to a bath, garage or other area of the home.

Ships In

**Price** 

Style & Finish Combinations

#### **Cabinet Construction**

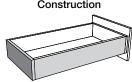
Framed Cabinetry



**Engineered Wood Sides** 



Standard Drawer Construction



**Standard Door Hinges** 

**Standard Drawer Glides** 





Turn your kitchen style up a notch without carving a hole in your budget. Hampton Bay Designer Series delivers contemporary design and a fast, modern makeover for your home.

Ships In Weeks

Price \$\$

10 Style & Finish Combinations

#### **Cabinet Construction**

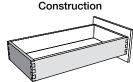
Frameless Cabinetry



**Engineered Wood Sides** 



Dovetail Drawer Construction



Soft close Door Hinges

**Soft close Drawer Glides** 



- √ Soft close doors & drawers
- ✓ Dovetail drawer box
- √ Full-access storage

### **EDGELEY**

Sleek and urban, Edgeley features an unmistakably modern slab door with the look of exotic wood grain and clean lines. Perfect for contemporary living.





Wall Lift Up cabinets are available in aluminum trim doors with frosted glass or matching doors. Hinges glide smoothly upward when in use and close gently.



Make a statement with frosted glass or maintain a uniform look with matching doors.







Driftwood RTF



Glacier RTF



White RTF



- √ Soft close doors & drawers
- ✓ Dovetail drawer box
- √ Full-access storage


### **MELVERN**

Clean and tasteful, the simple lines of Melvern accompany transitional and contemporary décor with a striking recessed center panel.





30", 33" and 36" wide drawer bases store bulky pots and pans close at hand. Top drawer is dovetail with soft close glides. The bottom two hardwood drawers feature full-extension heavy duty, soft close glides.



Heron Gray RTF

White RTF



The dual waste bin keeps trash tucked away, keeping the kitchen tidy and floor space open. Recycling is easy with separate bins.



- √ Soft close doors & drawers
- ✓ Dovetail drawer box
- √ Full-access storage

### **ELGIN**

Naturally beautiful, Elgin features a solid raised panel door and drawer front with finely crafted details perfect for traditional styling.





Add Roll-Outs (internal drawers) to any base or pantry cabinet. Great for adding storage for spices or anything the busy cook in your house should want in easy reach.







Create a cohesive built-in look for your microwave by adding a bridge cabinet above.



- √ Soft close doors & drawers
- ✓ Dovetail drawer box
- √ Full-access storage

### SOLESTE

Both classic and contemporary,
Soleste style features an uncluttered
aesthetic that brings serenity to your
kitchen.





Spice



The beauty and classic style of glass. Display treasured items with style behind a clear glass door.



Framed Open Wall cabinets provide open storage for showcasing your favorite decorative pieces, while keeping items within easy reach. Use them for walls or combine creatively with base cabinets in islands and peninsulas.



- √ Soft close doors & drawers
- ✓ Dovetail drawer box
- √ Full-access storage

### **GRETNA**

Classically beautiful, the craftsmanship of Gretna features a traditional raised center panel with a fresh look on the edge of transitional styling that opens up a world of possibilities.





Optional Decorative End Panels let you extend the style of your cabinets with panels that match your door style and finish. Apply to islands, peninsulas, or anywhere you might need a decorative look.




Get that rich, finished look that brings it all together with crown molding available in several styles. Stack them for an extra-special touch.



Espresso

# **DESIGNER** SERIES CONSTRUCTION

#### Wall Cabinet



**Base Cabinet** 



- A 3/4" top & bottom panel (walls only)\*
- **B** 3/4" full-depth adjustable shelves with self-locking shelf clips
- **C** All doors are full overlay design, with soft close 6-way adjustable clip on hinge
- **D** White or Natural Laminate interiors based on door style
- **E** 5/8" side panels\*
- F Five piece drawer fronts on all styles except Edgeley
- **G** Hardwood dovetail drawer with full extension under-mount soft close glide
- H 5/8" bottom panel (bases only)
- I Full backs on bases (except sinks)
  - \*Any cabinets with a matching interior will be constructed from 5/8" material (tops, bottoms, backs, shelves and sides.)

Note: Order matching toe kick separately







Designer Series features full-overlay doors and frameless full access cabinets.

Ships In

Weeks



10 Style & Finish Combinations

#### **Features**



Lift Up Doors



Pull-Out Waste



**Glass Doors** 

#### Soft Close



**Drawers** 



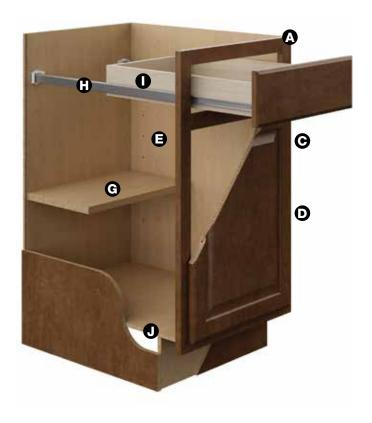
Doors

# STANDARD CABINET CONSTRUCTION

#### Wall Cabinet



#### **Base Cabinet**



- A Face frame construction 3/4" thick, 1 1/2" wide
- **B** Metal shelf clips
- **C** Fully concealed and adjustable hinges
- **D** Reversible door on single-door cabinets for left or right opening. Hinged on the left from the factory. Double door cabinets are full-access, no center stile
- E 1/2" side panels
- **F** 3/4" full-depth adjustable shelves (walls only)
- **G** 3/4" thick adjustable half-depth shelf (base cabinets excluding sink bases). Maple laminate interior
- H Ball-bearing drawer glides
- Hardwood 4-sided drawer box with fully encapsulated bottom
- **J** 3/8" fully encapsulated bottom and back panels. Sink base back panel must be cut for plumbing access

Note: Order matching toe kick separately









Well-built and beautiful, Hampton Bay Standard Cabinets make remodeling a breeze.

Ships In **2**Days



9 Style & Finish Combinations

#### **Features**



Flex Cabinets



Decorative End Panels and Island Panel Kit



**Pull-Out Waste** 



- ✓ Ships in 2 days when ordered through HomeDepot.com
- √ 4-sided hardwood drawer box
- √ Framed cabinet construction

#### **SHAKER**

Warm and inviting gray brown wood tones in Shaker Brindle will transform your kitchen. The eased shaker profile transcends traditional kitchen style.





Design with Hampton Bay vanities for a spa-inspired bathroom.







Dove Gray RTF



Java



Brindle



- ✓ Ships in 2 days when ordered through HomeDepot.com
- √ 4-sided hardwood drawer box
- √ Framed cabinet construction

#### **SHAKER**

Our Shaker door in Satin White never goes out of style, with its bright, inviting appeal. Thanks to its durable thermofoil door finish and solid cabinet construction, it's a timeless favorite.





In one of today's most sought-after colors, lovely Shaker Dove cabinets are sophisticated and suitable for any kitchen or creating a relaxing entertainment space.



- ✓ **Ships in 2 days** when ordered through HomeDepot.com
- √ 4-sided hardwood drawer box
- √ Framed cabinet construction

#### **HAMPTON**

If you love a light and bright kitchen, Satin White is the perfect solution. The Hampton door style creates clean simple lines and is durable for years of good looks.





Take the chore out of utilizing your laundry room. Combine Hampton Bay cabinetry and Flex shelving for a clean work area.



Have your supplies organized and handy. Use Hampton Bay cabinets for a potting or crafting room.



Satin White RTF



Medium Oak



Natural Hickory



Cognac



- ✓ **Ships in 2 days** when ordered through HomeDepot.com
- √ 4-sided hardwood drawer box
- √ Framed cabinet construction

#### **HAMPTON**

Rich and refined, the Cognac finish on the Hampton raised panel door will transform your kitchen into an ideal gathering spot for friends and family. With a new kitchen like this, there may be more cooking and less takeout.







## **UNFINISHED** CABINETS



- √ Ships in 2 days when ordered through HomeDepot.com
- √ 4-sided hardwood drawer box
- √ Framed cabinet construction
- √ Epoxy-coated glides



Unfinished









# OTHER ROOMS

- √ Bedrooms
- √ Living rooms
- √ Bathrooms

The beauty and ease of Hampton Bay cabinetry doesn't stop at the kitchen. Bring built-in storage solutions to any room in your house, creating order out of chaos.

### CABINET SELECTION BY SERIES

Start here to plan your kitchen remodel. This convenient product list shows dimensions and options for Designer Series, Standard Cabinets, and for the serious DIYer, our selection of unfinished cabinetry.

You can find more information at HamptonBayKitchens.com

	<b>Hampton Bay Designer Series</b>	<b>Hampton Bay Standard</b>	<b>Hampton Bay Unfinished</b>
Wall Cabinets			
30"H Wall	9", 12", 15", 18", 21", 24", 27", 30", 33", 36"	9", 12", 15", 18", 21", 24", 27", 30", 36"	9", 12", 15", 18", 21", 24", 27", 30", 36"
36"H Wall	9", 12", 15", 18", 21", 24", 27", 30", 33", 36"	9", 12", 15", 18", 21", 24", 27", 30", 36"	9", 12", 15", 18", 21", 24", 27", 30", 36"
42"H Wall	9", 12", 15", 18", 21", 24", 27", 30", 33", 36"	12", 15", 18", 24", 30", 36"	
24" Corner Wall	30", 36", 42"	30", 36", 42"	30", 36"
Glass Door Wall	15"W x 30"H, 15"W x 36"H, 15"W x 42"H, 18"W x 30"H, 18"W x 36"H, 18"W x 42"H, 30"W x 30"H, 30"W x 36"H, 30"W x 42"H, 36"W x 30"H, 36"W x 36"H, 36"W x 42"H		
12"H x 12"D Wall Bridge	30", 33", 36"	30", 36"	30", 36"
15"H x 12"D Wall Bridge	30", 36"	30", 36"	30", 36"
18"H x 12"D Wall Bridge	30", 33", 36"	30", 36"	30", 36"
24"H x 12"D Wall Bridge	24", 27", 30", 33", 36"	23-1/2"H 30", 36"	23-1/2"H 30", 36"
12"H x 15"D Wall Bridge	30", 33", 36"		
18"H x 15"D Wall Bridge	30", 33", 36"		
24"H x 15"D Wall Bridge	30", 33", 36"	24-1/2"H 30"	24-1/2"H 30"
15"H x 24"D Wall Bridge		36"	
18"H x 24"D Wall Bridge	33", 36"	36"	
24"H x 24"D Wall Bridge	33", 36"	36"	
18"H x 12"D Wall Lift Up	30", 36"		
18"H x 12"D Aluminum Door Wall Lift Up	30"; 36"		
12"D Framed Open Wall	15"W x 30"H, 15"W x 36"H, 15"W x 42"H, 18"W x 30"H, 18"W x 36"H, 18"W x 42"H, 30"W x 30"H, 30"W x 36"H, 30"W x 42"H, 36"W x 30"H, 36"W x 36"H, 36"W x 42"H	Wall Flex Cabinets 18"W x 30"H, 30"W x 18"H	
Decorative Wall End Panels	12"W x 30"H, 12"W x 36"H, 12"W x 42"H, 15"W x 30"H, 18"W x 30"H	12"W x 30"H, 12"W x 36"H, 12"W x 42"H, 15"W x 30"H, 18"W x 30"H	

	<b>Hampton Bay Designer Series</b>	Hampton Bay Standard	<b>Hampton Bay Unfinished</b>
Base Cabinets			
Full Door Base	9", 12", 15", 18", 21", 24", 27", 30", 36"	9"	9"
Standard Base	9", 12", 15", 18", 21", 24", 27", 30", 36"	9", 12", 15", 18", 21", 24", 27", 30", 36"	9", 12", 15", 18", 21", 24", 27", 30", 36"
Sink Base	30", 36"	30", 36", 60"**	30", 36", 60"**
ADA Sink Base	36"	36"	36"
Apron Front Sink Base	36"	36"	
3-Drawer Base	12", 15", 18", 21", 24"	18", 24"	18", 24"
3-Drawer Pots and Pans Base	30", 36"	30", 36"	
Single Waste Bin Base	15"	18"	
Double Waste Bin Base	18"		
Blind Corner with Drawer	39"L, 39"R, 42"L, 42"R	36"	36"
Base Lazy Susan Corner	36"	36"	
Base Easy Reach Corner	33", 36"		
Corner Sink Base	42"	36"	36"
Dishwasher Return	1-1/4", 3"	1-1/2"	1-1/2"
Base Column Box	3"		
Decorative Base End Panels	24"W x 30"H	24"W x 30"H	
Roll-Outs Loose	12", 15", 18", 21", 24", 27", 30", 33", 36"	12", 15", 18", 21", 24", 27", 30"	
Tall Cabinets			
24"D Pantry	18"W x 84"H, 18"W x 90"H, 18"W x 96"H, 24"W x 84"H, 24"W x 90"H, 24"W x 96"H	18"W x 84"H, 18"W x 90"H, 18"W x 96"H	18"W x 84"H, 18"W x 90"H, 24"W x 84"H
Tall Refrigerator Panel	1-1/2"W x 24-1/2"D x 96"H	1-1/2"W x 24-1/2"D x 84", 90" or 96"H	
Double Oven	33"W x 84"H, 33"W x 90"H, 33"W x 96"H	33"W x 84"H, 33"W x 90"H, 33"W x 96"H	
Vanity/Bathroom Cabinets			
Vanity Base 21"D x 34-1/2"H	24", 27", 30", 33", 36"	24", 30", 36"	
Vanity Drawer Base	12", 15", 18", 21", 24"	12"	
Moldings			
Crown	3 Types	2 Types	1 Type
Moldings	6 Styles	6 Styles	3 Styles
Fillers	5 Styles	7 Styles	5 Styles
Heat Deflector	1 Style		
Hardware	4 Types		
Corbel	1 Type		
Wall Veneer End Panels		30"H, 36"H, 42"H	30"H, 36"H
Base Veneer End Panels		34-1/2"H	34-1/2"H
Toe Kick	1 Type	1 Type	1 Type
Island End Panel Kit		1 Type	
Corner Post		1 Type	

<sup>\*\*</sup>In-stock only



#### **Disclaimers**

**Wood:** Wood species in all finishes will exhibit color changes when exposed to different types of light and environments over time. Such color changes are expected in Hampton Bay cabinets, and are not defects. Graining differences, mineral streaks and color variations are expected in wood cabinetry. Hampton Bay Designer Series door styles often exhibit these characteristics and such graining differences, mineral streaks or color variations are not defects.

#### **Preventing Heat and/or Humidity Damage**

Various cooking ovens, ranges, cook tops, cooking pots, toasters and other small appliances produce high heat and/or humidity. It is very important to make sure these products are positioned so rising heat is not trapped or confined, otherwise, you risk damage to cabinets or moldings that is not covered under the warranty. In addition, if higher temperature settings are used for extended periods of time, the radiant heat may be excessive and the doors and drawer fronts should be shielded or removed. This is particularly important on Thermofoil doors, which cannot be exposed to extended temperatures beyond 160 degrees without risking permanent damage. We recommend the use of a heat deflector for Thermofoil kitchen installations.

#### **Finish Names**

Thunder RTF, Driftwood RTF, Glacier RTF, White RTF, Satin White RTF, Gray RTF, Spice, Espresso, Java, Medium Oak, Natural Hickory, Brindle, and Cognac are finish names. These names do not represent wood species; they are simply names intended to identify a particular finish.

#### Important Information

The photography and color samples pictured in this book have been reproduced as accurately as printing technologies permit and are for general representation only. To ensure the highest satisfaction, we strongly recommend that you view an actual product sample on our in-store display prior to ordering cabinetry.

Every effort was made to assure accuracy of the information contained herein at the time of printing, however, RSI Home Products Management, Inc. makes no representations to such accuracies. For additional disclosures, see store associate or contact the customer care department for Hampton Bay Standard Cabinets at 1-888-578-4009 or Designer Series Cabinets at 1-800-230-5661.

© Copyright 2019, RSI Home Products Management, Inc. All rights reserved. EXPRESS OPTIONS® is a registered trademark of RSI Home Products Management, Inc. THE HOME DEPOT® is a registered trademark of Homer TLC, Inc. HAMPTON BAY® is a registered trademark of Home Depot Product Authority, LLC. RSI Home Products Management, Inc. is a subsidiary of American Woodmark Corporation.



